### Consumers Energy Hydro Strategy Webber Dam Community Conversation

Joy Johnson and Elizabeth Riggs, Public Sector Consultants

Jessica Tramontana and Marianne Walter, Consumers Energy

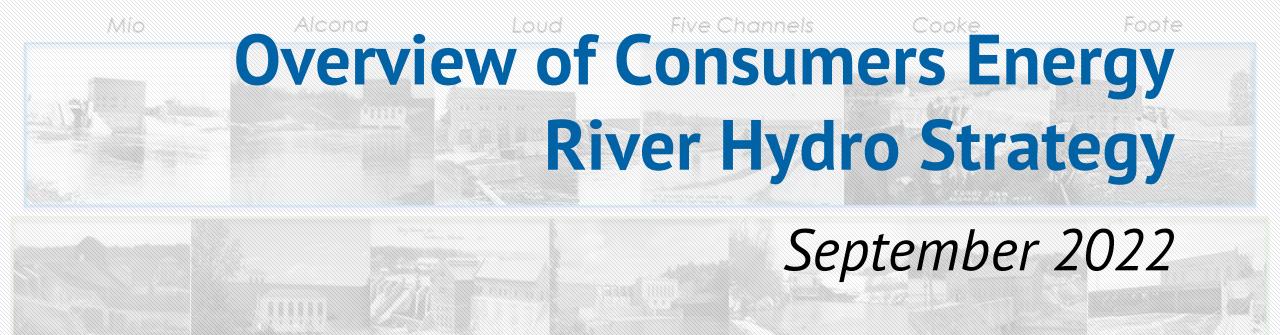
September 15, 2022



#### **Conversation Objectives**

- Share information about the development of Consumers Energy's long-term hydro strategy
- Gain community-wide understanding about the process and future scenarios
- Gather input on community factors that should be accounted for in the strategy
- To be clear, tonight is about information sharing and collection. No decisions have made about relicensing or decommissioning at this time.





Tippy

Hodenpyl

Webber

Calkins Bridge



Rogers

Hardy

Croton

## **CE River Hydro History**



#### Owned more than 90 river hydro assets

Typically, small multiple-use assets that supported a local community



Generation advances and exhaustion of prudent locations stopped expansion

70+ assets sold or retired between 1940 and 1970 due to asset value (customer value vs. cost)

# **River Hydro Fleet Details**

Dam	Capacity (MWs)	Average MW/day	Plant Commissioned	FERC License Expiration Date	
Rogers	6.75	2.66	1906	6/30/2034	
Hardy	31.5	11.87	1931	6/30/2034	
Croton	8.85	3.79	1907	6/30/2034	
Hodenpyl	17	5.57	1925	6/30/2034	
Тірру	20.1	7.13	1918	6/30/2034	
Calkins Bridge	2.55	1.52	1935	3/31/2040	
Webber	3.25	1.3	1907	5/31/2041	
Mio	5	1.74	1916	6/30/2034	
Alcona	8	3.29	1924	6/30/2034	
Loud	4	2.08	1913	6/30/2034	
Five Channels	6	2.79	1912	6/30/2034	
Cooke	9	3.15	1911	6/30/2034	
Foote	9	3.51	1918	6/30/2034	
Total:	131	50	About 1% of CE Total Generation		

# **Regulatory Agencies**



**Michigan Public Service Commission** 



- Michigan Public Service Commission
- Federal Energy Regulatory Commission (FERC)
  - Division of Hydropower Administrative and Compliance (DHAC)
    - Michigan Department of Environment, Great Lakes, and Energy (EGLE)
    - Michigan Department of Natural Resources (DNR)
    - U.S. Fish and Wildlife Service
    - U.S. Forest Service
    - Michigan Hydro Relicensing Coalition
  - Division of Dam Safety and Inspections



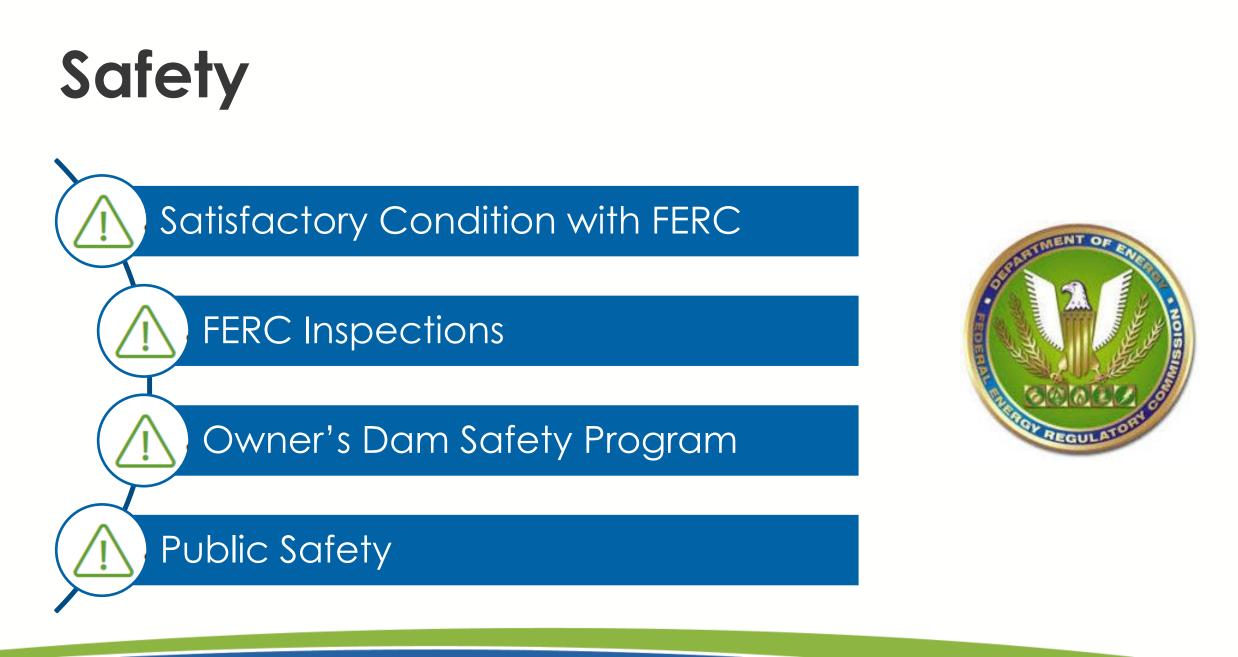
**Consumers Energy** 

Mio Alcona Cooke

-Foote Five Channels

Loud

Count on Us®



# **Complying with Regulations**

Division of Hydropower Administration and Compliance

FERC Licensing Process

• Integrated Licensing Plan

Dam Safety and Inspections

• Updated Regulations in 2022







#### **Benefit of CE River Hydros:**

Total average value = \$12.9M/year

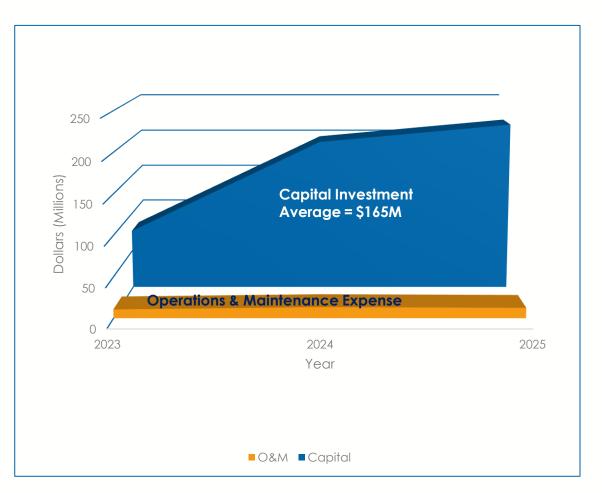
#### **Cost of River Hydros:**

#### Operations and maintenance = \$12.6M/year

• Funding for internal/external labor to operate and maintain equipment.

#### Capital investments = \$165.0M/year

• Major projects i.e.: replacement of spillway, new generators, new spill gates, new splash wall, or new wicket gates



# Webber Dam Cost

	Actual	Forecasted	Actual Capital	Forecasted
	O&M Costs	O&M Costs	Costs	Capital Costs
	2017-2021	2023-2027	2017-2021	2023-2027
Webber	\$4.72M	\$5.56M	\$10.15M	\$9.6M

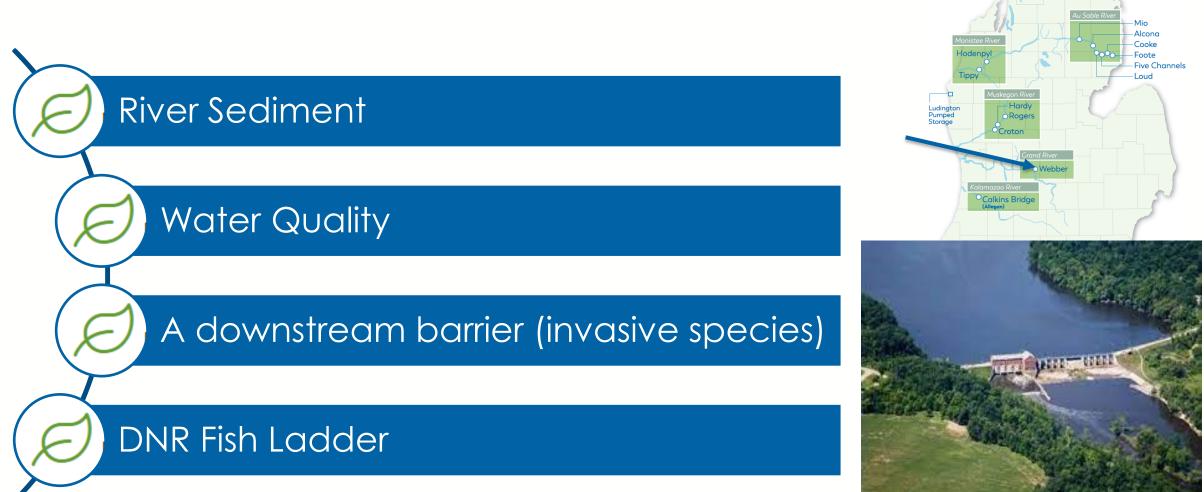
Left Spillway Wall Project Forecast (2023-2024): \$3.6M Unit 1 Overhaul Project Forecast (2026-2028): \$5.9M

Webber Avg O&M Cost: \$1.03M

Webber Avg Value: \$333.5k of the \$12.9M (fleet)

\*All forecasts are subject to change or shift





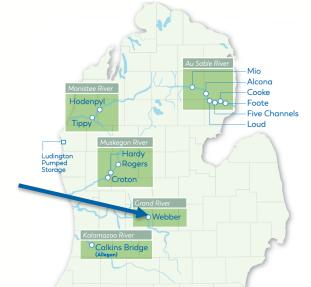
# Community

Consumers works with the Michigan DNR and CMU to help the recovery of the federally endangered snuffbox mussel

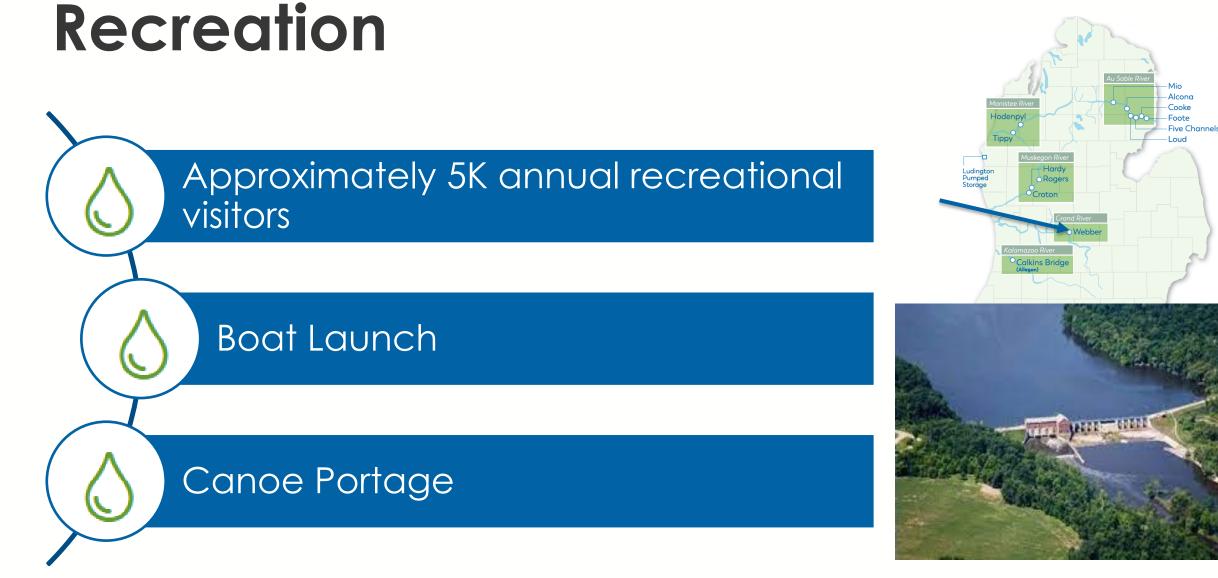
Webber has a functioning fish ladder owned and operated by the Michigan DNR

Popular coho & steelhead fishery in spring and fall

Consumers coordinates with the City of Portland for a two-week shutdown to allow smolt to move upstream without harm each spring







#### **Future Scenarios**

- Relicense the dam, meeting all the new regulatory requirements, and continue to generate power
- Surrender the license and sell the dam to a third-party owner, who could maintain the dam structure and impoundment
- Remove the dam and return the river to its natural state
- Replace the dam with an alternative structure



### **Relicensing**—Integrated Licensing Process

- Relicensing is handled through FERC and takes approximately five years
- The process involves the general public, nongovernmental organizations, tribal, state, federal, and local government input
- The applicant needs to demonstrate how it will address—either through mitigation, protection, or enhancement projects—the resources surrounding the dam and the dam itself

PSC

**Consumers Energ** 

Count on Us

- Examples of issues the applicant will need to study are:
  - Water quality and other environmental issues
  - Fish and wildlife
  - Cultural
  - Recreation
  - Aesthetics
  - Land use
  - Tribal resources

16

### **Surrendering the FERC License**

- Consumers may choose to no longer generate power and not relicense the facility. This process would require them to file a request with FERC to surrender their license
- Without power generation, Consumers could look to alternative options for the dam:
  - Transfer ownership of the dam to a different party
  - Remove the dam and restore the natural flow of the river
  - Replace the dam with an alternative structure
- All of these options involve significant input and sign off from many regulatory agencies



### **Transferring Ownership**

- Example: Four Lakes Task Force—four dams located on the Tittabawassee River in Midland and Gladwin Counties
- Ownership was transferred from a private party to the Four Lakes Task Force, which oversees the Special Assessment District (SAD) on behalf of the counties
- Counties established a <u>SAD</u> to allow for the property owners located on the impoundments to pay an operations and capital improvements assessments for the purpose of maintaining legally established lake levels
- Process involved FERC, EGLE, and local county officials



#### **Removal of a Dam**

- The process for <u>removing a dam</u> is regulated by state and federal agencies. When considering a dam removal, the applicant and regulators consider:
  - **Benefits of the dam and the impoundment** (preventing the movement of aquatic invasives, sediment control, historical significance, transportation uses, water supply, flood control, recreational boating, fishing, swimming, etc.)
  - **Concerns with the dam** (safety and security, costs and liabilities of keeping the dam, environmental and ecological impacts, impediments to fish and other species movement, etc.)
  - **Engineering and design considerations** for the removal of the dam itself and the rehabilitation of the ecosystem
  - **Property rights** and bottomland ownership issues
  - Costs and potential funding sources for the removal



### **Replacing the Dam**

- When a full removal of the dam does not meet the needs of the community, regulators, and/or dam owners, dams sometimes can be replaced with an in-river structure. These options may include:
  - Modifications to the current dam
  - Replacing the dam with a different dam structure (e.g., low-head dam)
  - Rock structure



### **Engagement Process and Plan Development Timeline**

- August–October 2022: Pre-strategy development community engagement
  - Community meetings around each dam
  - Website launched
  - Survey of property owners located within 100 feet of Consumers' property lines
- Early 2023: Long-term hydro strategy is developed
- 2023–2034: Relicensing and/or retiring process underway, including community engagement





What does Consumers Energy need to understand about this community's relationship to the river, the dam, and its impoundment?





#### How would that relationship change if Consumers Energy no longer owned the dam?





#### Does the information presented this evening change your opinion on the dam and its future?





Regardless of the outcome, what would Consumers Energy need to provide to your community to make you feel their decision was prudent and your input was incorporated?





# For more information, please visit www.consumersenergy.com/hydrofuture







#### **Consumers Energy**