







Agenda for Community Meeting

- Provide updated information about the development of Consumers Energy's long-term river hydro strategy
- Continue to engage the communities in conversation, identify concerns, and address questions
- Identify a path for the communities to have additional ownership in the future decisions



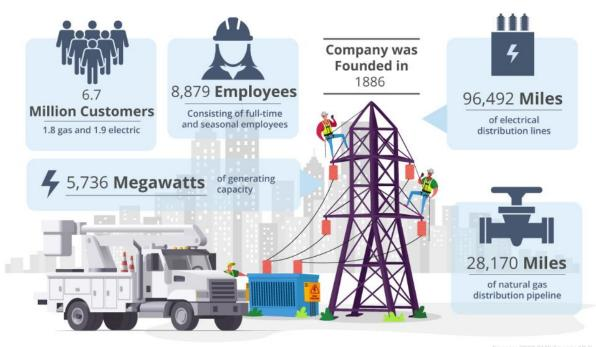






Consumers Energy Hydro Long-term Hydro Strategy

With 11 out of 13 of the operating licenses issued by the Federal Energy Regulatory Commission (FERC) expiring over the next 11 years, Consumers Energy has started a multi-year review of all its hydroelectric plants to find a solution to keep rates affordable, and if possible, keep the impoundments.



Source: 2022 CMS Energy 10-K

Data reflects Dec. 31, 2022 reports



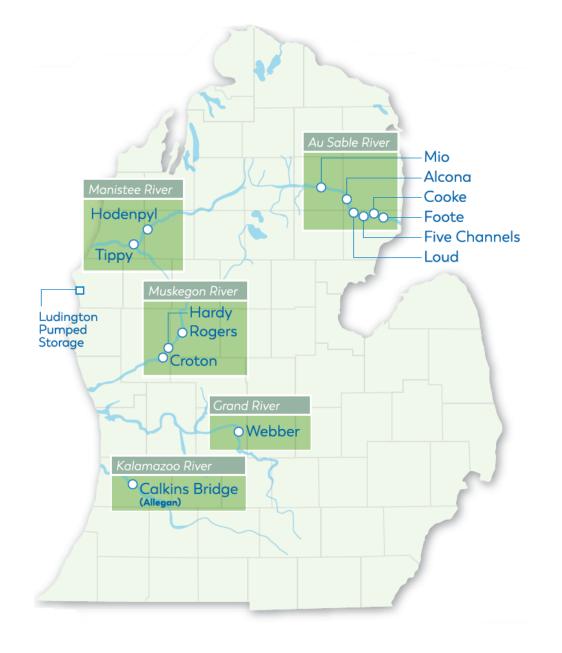




River Hydro Locations

River Systems

- Au Sable River (6)
- Manistee River (2)
- Muskegon River (3)
- Grand River (1)
- Kalamazoo River (1)









Hydro Fleet Generation Capacity Overview

Dam	Capacity (MWs)	Average MW/day	Plant Commissioned	FERC License Expiration Date	
Rogers	6.75	2.66	1906	6/30/2034	
Hardy	31.5	11.87	1931	6/30/2034	
Croton	8.85	3.79	1907	6/30/2034	
Hodenpyl	17	5.57	1925	6/30/2034	
Tippy	20.1	7.13	1918	6/30/2034	
Calkins Bridge	2.55	1.52	1935	3/31/2040	
Webber	3.25	1.3	1907	5/31/2041	
Mio	5	1.74	1916	6/30/2034	
Alcona	8	3.29	1924	6/30/2034	
Loud	4	2.08	1913	6/30/2034	
Five Channels	6	2.79	1912	6/30/2034	
Cooke	9	3.15	1911	6/30/2034	
Foote	9	3.51	1918	6/30/2034	
Total:	131	50	About 1% of CE Total Generation		

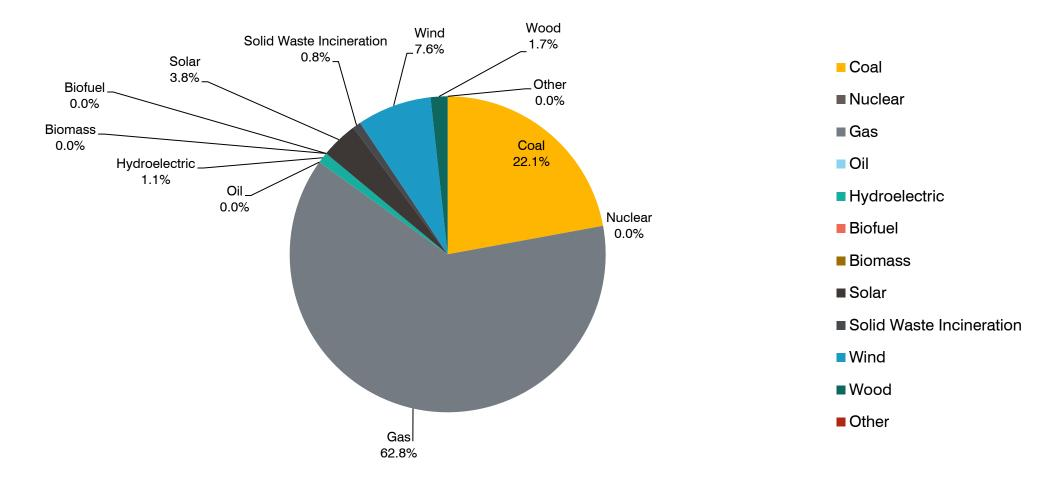






Consumers Energy Generation Sources

Percentage of Fuel Type Used To Produce Consumer Energy's Total Electricity 2024







Participation in 2022



Consumers Energy asks for public input on Michigan dam operations





1,700 attendees at 22 facilitated sessions with communities and local leaders



Nearly 570 unique comments via emails and online



60 percent return rate for the adjacent property owner surveys (1,381/2,312)



Three meetings with stakeholder groups







What Did We Hear and Learn?

Communities had not considered an alternative future for the river hydro plants.

Trust in the company's safety record is high.

Community members do not trust the company to prioritize what communities want concerning the hydro plants.

Preferences for the future of the plants reflect the respondents' personal connection to them and their amenities.

Preferences for the plants varied based on means of engagement.

Community members were most concerned about keeping the impoundment.



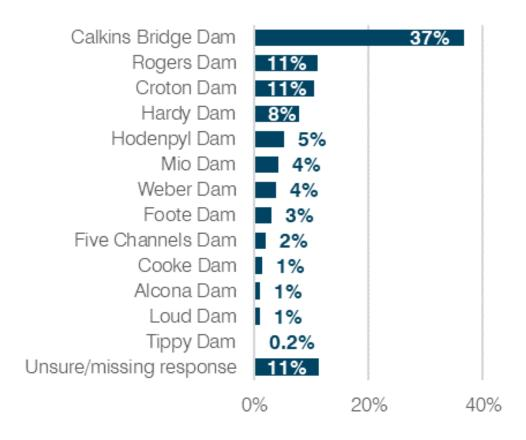


Summary of Adjacent Property Owners Feedback from 2022





Survey Respondents By River Hydro

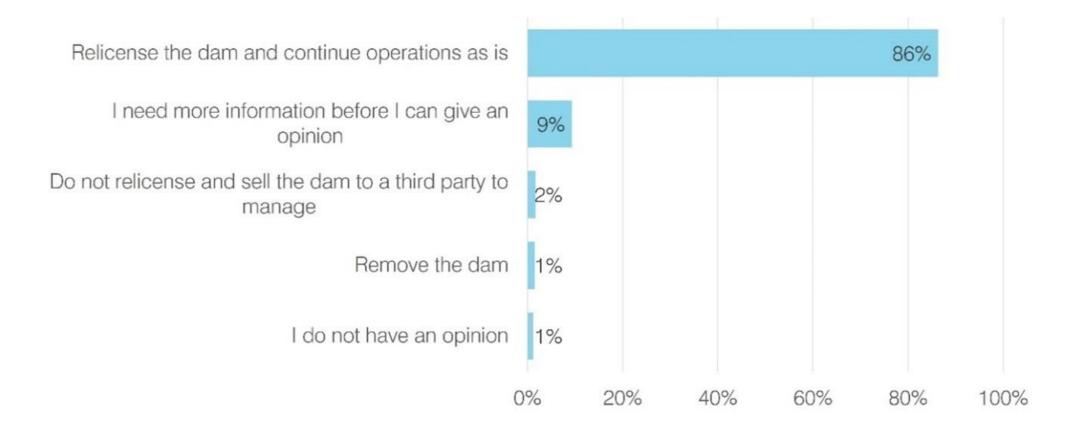


N = 1,381





Preferences Regarding the Future of the Dams



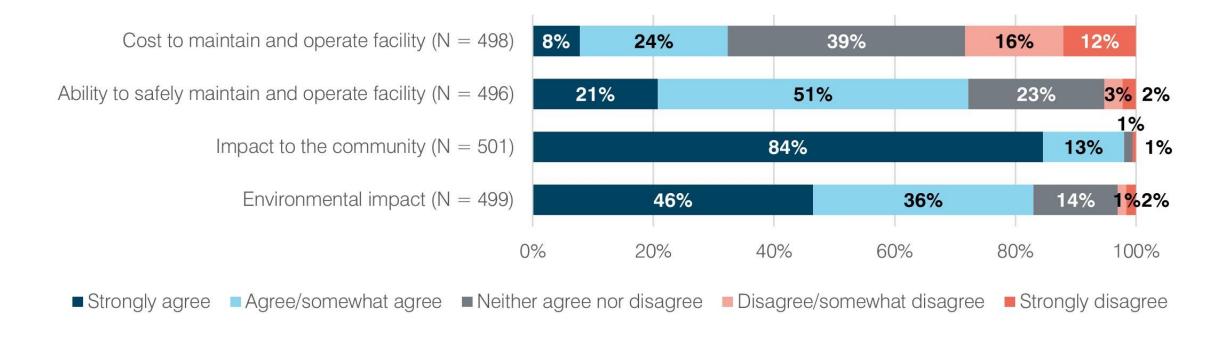
(N = 1,340)





Property Owner Survey Results

Important Factors When Deciding Between Dam Relicensing and Removal (N varied by response)

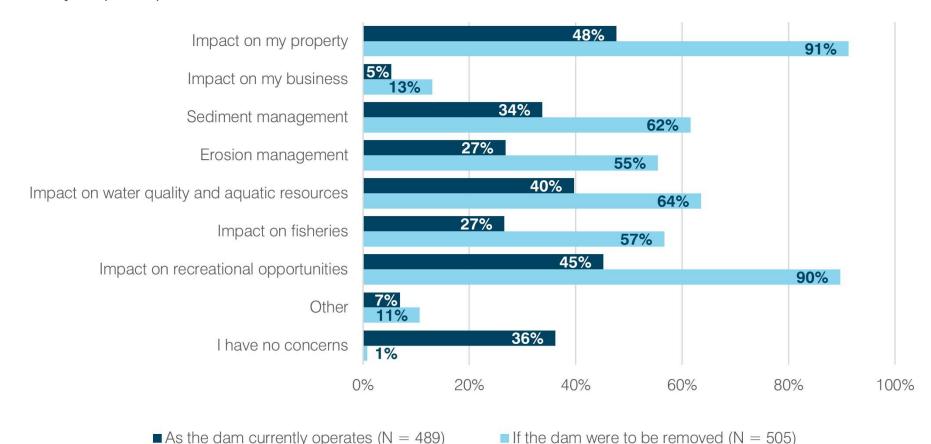






Property Owner Survey Results

Concerns About Dam Operation at Time of Survey and If It Were Removed (N varied by response)

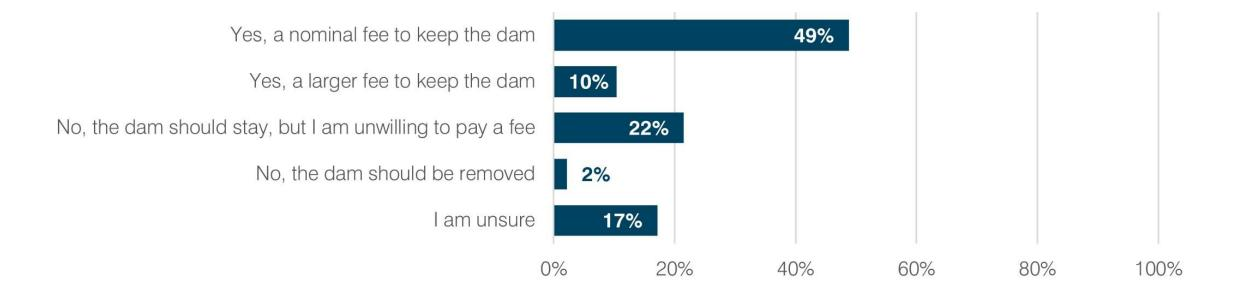






Property Owner Survey Results

Respondents' Willingness to Pay an Additional Annual Fee (N = 502)





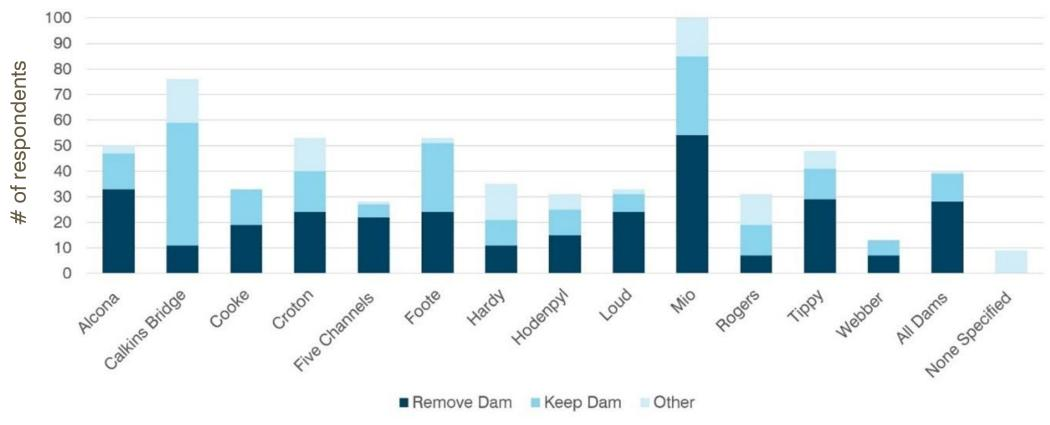


Website Respondent Preferences





Preferences of Website Respondents









Responding to Feedback



Taking Feedback and Turning into Data

Responding to feedback we heard from the communities, over the past year Consumers Energy has:

- Completed 13 economic contribution studies to understand the economic contribution the facilities have on:
 - Taxes
 - Economic spending
 - Property values
- Continued to regularly meet with lake associations and local governments
- Actively identified and applied for external funding
- Collected data to understand impact on rates
- Announced a willingness to allow for potential buyers





Improving Engagement in 2023









Expanded engagement opportunities so more voices can contribute to the conversation. Two virtual statewide meetings will be held this year.

More direct outreach to people in the communities where the plants are located. Direct mailers and more social media promotion was conducted.

Meetings in 2022 were focused on gathering information from adjacent property owners and community members. This year we are sharing more data and providing more context of the decision-making process.

The community needs a way to stay plugged in and engaged as decisions occur over the next few years. The company is committing to creating a local body that has direct line to decision makers.







What is an Economic Contribution Analysis?

- What is an economic contribution analysis?
 - A current-state snapshot of the overall market without making assumptions about future changes in the underlying economy.
 - Measures the economy-wide effects of the current level of activity of a business or industry, or, for this study, activity generated from recreational assets
- What contributions were considered?
 - Employment: Number of full- and part-time jobs associated with affected industries
 - Labor income: Dollar total of employee and proprietor compensation excluding distribution of profits
 - Value-added: Regional income, also called gross regional product
 - Taxes: Total expected tax revenues across levels of government





Statewide Economic Contribution of the River Hydro System





Dam-Specific Economic Contributions Comparison

River	Direct Employment	Direct Gross Regional Product	Direct Total Tax Revenues	Total Estimated Market Value Enhancement
Au Sable River				
Alcona	67	\$1,567,448	\$597,530	NA
Mio	125	\$4,653,303	\$1,556,964	\$1,135,609
Loud	12	\$356,804	\$120,818	NA
Five Channels	6	\$166,820	\$56,482	NA
Cooke	165	\$4,981,310	\$1,686,123	NA
Foote	229	\$6,368,987	\$2,227,590	NA
Muskegon River				
Croton	25	\$956,226	\$303,639	\$40,019,546
Hardy	425	\$15,831,079	\$4,970,917	\$2,489,925
Rogers	18	\$516,415	\$176,769	\$14,353,427
Manistee River				
Tippy	356	\$15,250,720	\$4,731,736	NA
Hodenpyl	274	\$9,557,553	\$3,069,668	NA
Kalamazoo River				
Calkins Bridge	51	\$2,726,359	\$740,368	\$68,359,791
Grand River				
Webber	13	\$489,987	\$152,043	\$3,641,676





Statewide Economic Contribution Analysis

\$140 million is added to the state's gross product each year as a result of dam-related recreational spending 636 jobs are additionally created statewide by the indirect and induced purchases made by households and businesses

1,420 jobs across the state are a direct result of recreational spending around these impoundments

\$20 million in local, county, and state tax revenue is generated annually from that spending \$130 million in increased market value for residential properties adjacent to the dam impoundment

\$2.3 million to local governments in property tax revenues generated from the increased property value





Understanding the Cost Impact of the River Hydro Fleet





Cost of Generation

- Hydro power represents approximately 1.1% of Consumers Energy total electricity generation.
 - Hydro power is 9x more expensive than other sources of generation
 - After elimination of coal as a generation source, hydro power is about 15x more expensive than other sources of generation

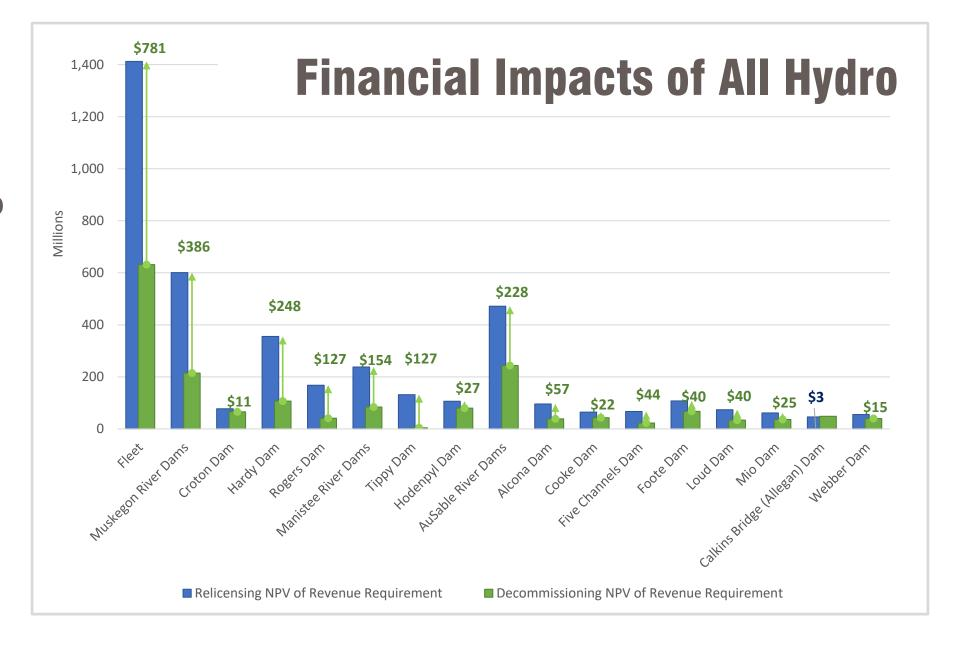






Customers would pay \$781M* more to relicense than to decommission all 13 hydros

*In Net Present Value (NPV): Value of all future cash flows (positive & negative) over the entire life of an investment discounted to the present. Note: These figures are accurate as of June 2023 and based on numerous regulatory and operational assumptions









Bill Impacts

Over 60 years, the cost to relicense Consumers Energy's hydro fleet will increase average customer bills:

Residential \$3.60/month or \$43.20/year

T Small business \$13.80/month or \$165.60/year

T Large business \$1,040/month or \$12,480/year

Current average bills:

Residential \$117/month Small Business \$441/month

Large Business \$30,236/month







Seeking External Funding Options

243 (Efficiency)

- 9 Project applications
- \$16.4M Potential Funding
- Jun 2023 Applications due (submitted)
- Oct 2023 Approval notification

UPDATE: 93 applications totaling \$199M requested vs. \$75M program

247 (Dam Safety)

- 11 Project Applications
- \$23.2M Potential Funding
- Jun 2023 Letter of Intent (Submitted)
- Oct 2023 Applications Due
- Feb 2024 Approval Notification

UPDATE: 599 LOI submitted totaling \$823M requested for a \$550M program

Department of Energy

9 Dam Safety Project Loan Applications

- \$636M Max guaranteed loan
- Approx \$113M savings over 30 years
- Projects planned from 2023-2031

Update: Applying August 2023

State

Met with multiple state officials on potential budget funding Interest but funding not

Interest but funding not secured

IRA

Inflation Reduction Act Currently not eligible for production tax credit

Working to expand eligibility for 30% tax Production Tax Credit Local

Outreach to all impacted communities

Exploring potential contribution



IIJA

Infrastructure

Investment and Jobs Act





Seeking Potential Buyers



Preparing a Request for Proposals (RFP) that will generate potential buyers



Anticipated release of RFP in Q4 2023



Applications due in 2024



Applications reviewed and interviews scheduled in 2024



Interviews conducted in 2024





Status on Relicensing the Hydro Facilities

- Consumers Energy is considering each river hydro plant individually and in relation to others up- and downstream.
- Investment from external funding is necessary for Consumers to pursue relicensing
- If sufficient funding is not available, the company will need to determine a longterm exit strategy. Options could be:
 - Sell, if suitable new buyers respond
 - Explore decommissioning and river restoration
 - Explore an alternative structure that maintains some level of reservoir and/or blocks sea lamprey
- Work towards keeping the impoundment intact (along with associated community benefits) regardless of future relicensing decision





Partnering for Community Prosperity

- In concert with communities, Consumers Energy seeks to be a partner to local groups to develop prosperity plans.
- More information will be announced before the end of the year, including a local organization that will serve as a convener of a new local group of community stakeholders that will work directly with Consumers Energy.
- These groups will assist Consumers Energy with any future decision on the dams and integrate the communities' voices in a collective way, either individually or across river systems.





For More Information

Stay current on Consumers Energy's Long-Term Hydro Strategy

consumersenergy.com/hydrofuture





